Part Number: PJSD05 SERIES



400W LOW CLAMPING VOLTAGE SINGLE TVS FOR PROTECTION

This TVS/Zener Series has been designed to Protect Sensitive Equipment against ESD and to prevent Latch-Up events in very sensitive CMOS circuitry operating at 5V, 12V, 15V and 24Vdc .These devices come in an industry standard SOD123 package making them suitable for Portable/Computing Electronics, where the board space is a premium.

SPECIFICATION FEATURES

- 400W Power Dissipation (8/20µs Waveform)
- Very Low Leakage Current
- IEC61000-4-2 ESD 15kV air, 8kV Contact Compliance
- SOD123 Package
- Lead free in compliance with EU RoHS 2011/65/EU directive
- Green molding compound as per IEC61249 Std. . (Halogen Free)

APPLICATIONS

- Personal Digital Assistant (PDA)
- Digital Cameras
- Portable Instrumentation
- Mobile Phones and Accessories
- Desktops, Laptops

MAXIMUM RATINGS

Rating	Symbol	Value	Units
Peak Pulse Power (8/20µs Waveform)	P _{pp}	400	W
ESD Voltage (HBM)	V _{ESD}	25	kV
Operating Temperature Range	TJ	-55 to +125	°C
Storage Temperature Range	T _{stg}	-55 to +150	°C

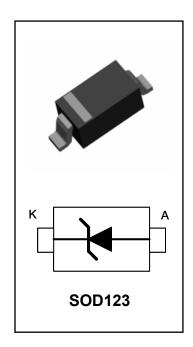
ELECTRICAL CHARACTERISTICS Tj = 25°C PJSD05 Marking T1S

Parameter	Symbol	Conditions	Min	Typical	Max	Units
Reverse Stand-Off Voltage	V_{WRM}				5	V
Reverse Breakdown Voltage	V_{BR}	I _{BR} =1 mA	6.0			V
Reverse Leakage Current	I _R	V _R =5V			20	μΑ
Clamping Voltage (8/20µs)	V _c	1 _{pp} =5A			7.5	V
Clamping Voltage (820µs)	V _c	I _{pp} =24A			16	V
Off State Junction Capacitance	Cj	0 Vdc Bias f = 1MHz			550	pF
Off State Junction Capacitance	Cj	5 Vdc Bias f = 1MHz			235	pF

August 11,2015-REV.06 Page1 www.panjit.com

APPROVE SHEET ISSUE DATE : 12/13/2018

Fax : 02-25215390 極象有限公司 Tel : 02-25651052







ELECTRICAL CHARACTERISTICS Tj = 25°C

PJSD12 Marking T4S

Parameter	Symbol	Conditions	Min	Typical	Max	Units
Reverse Stand-Off Voltage	V_{WRM}				12	V
Reverse Breakdown Voltage	V_{BR}	I _{BR} =1mA	13.3			V
Reverse Leakage Current	Ι _R	V _R = 12V			1	μΑ
Clamping Voltage (8/20µs)	V _c	I _{pp} = 5A			14.5	V
Clamping Voltage (8/20µs)	V _c	I _{pp} = 17A			23	V
Off State Junction Capacitance	Cj	0 Vdc Bias f = 1MHz			180	pF

PJSD15 Marking T5S

Parameter	Symbol	Conditions	Min	Typical	Max	Units
Reverse Stand-Off Voltage	V_{WRM}				15	V
Reverse Breakdown Voltage	V_{BR}	I _{BR} =1mA	16.7			V
Reverse Leakage Current	I _R	V _R = 15V			1	μA
Clamping Voltage (8/20µs)	V _C	I _{pp} = 5A			19	V
Clamping Voltage (8/20µs)	V _c	I _{pp} = 14A			28	V
Off State Junction Capacitance	Cj	0 Vdc Bias f = 1MHz			165	pF

PJSD24 Marking T6S

Parameter	Symbol	Conditions	Min	Typical	Max	Units
Reverse Stand-Off Voltage	V_{WRM}				24	V
Reverse Breakdown Voltage	V_{BR}	I _{BR} =1mA	26.7			V
Reverse Leakage Current	I _R	V _R = 24V			1	μA
Clamping Voltage (8/20µs)	V _C	1 _{pp} = 5A			29	V
Clamping Voltage (8/20µs)	V _c	I _{pp} = 11A			37	V
Off State Junction Capacitance	Cj	0 Vdc Bias f = 1MHz			120	pF

August 11,2015-REV.06 Page 2 www.panjit.com

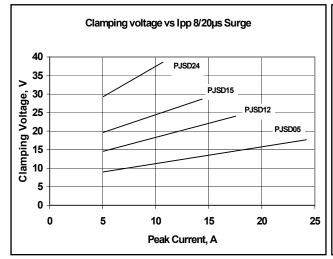
APPROVE SHEET ISSUE DATE : 12/13/2018 Fax : 02-25215390

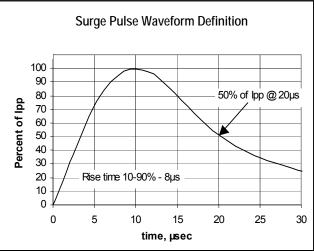
極象有限公司 Tel: 02-25651052

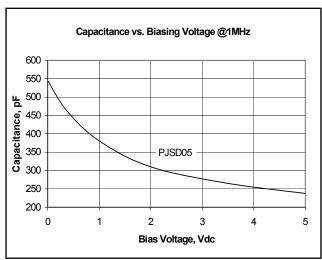


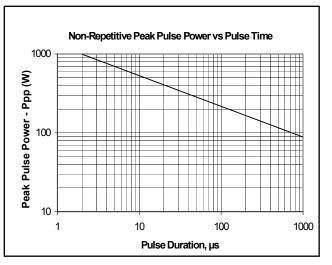


TYPICAL CHARACTERISTICS







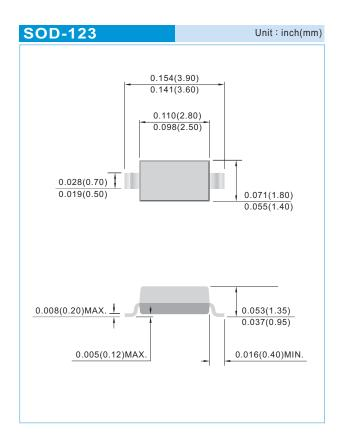


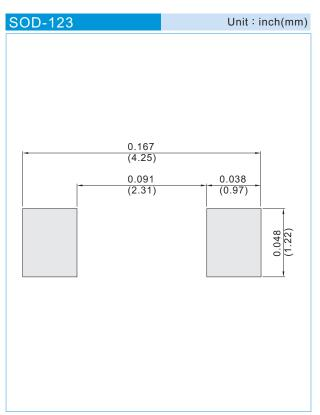
極象有限公司 Tel: 02-25651052





PACKAGE DIMENSIONS AND BOND PAD LAYOUT





APPROVE SHEET ISSUE DATE : 12/13/2018 Fax : 02-25215390

Fax : 02-25215390 極象有限公司 Tel : 02-25651052





Part No_packing code_Version

PJSD05_R1_00001 PJSD05_R2_00001

For example:



Packing Code XX					Version Code XXXXX			
Packing type	1 st Code	Packing size code	2 nd Code	HF or RoHS	1 st Code	2 nd ~5 th Code		
Tape and Ammunition Box (T/B)	A	N/A	0	HF	0	serial number		
Tape and Reel (T/R)	R	7"	1	RoHS	1	serial number		
Bulk Packing (B/P)	В	13"	2					
Tube Packing (T/P)	Т	26mm	Х					
Tape and Reel (Right Oriented) (TRR)	S	52mm	Y					
Tape and Reel (Left Oriented) (TRL)	L	PANASERT T/B CATHODE UP (PBCU)	U					
FORMING	F	PANASERT T/B CATHODE DOWN (PBCD)	D					

August 11,2015-REV.06 PAGE . 5

APPROVE SHEET ISSUE DATE : 12/13/2018 Fax : 02-25215390

Fax: 02-25215390 極象有限公司 Tel: 02-25651052





Disclaimer

- Reproducing and modifying information of the document is prohibited without permission from Panjit International Inc..
- Panjit International Inc. reserves the rights to make changes of the content herein the document anytime without notification. Please refer to our website for the latest document.
- Panjit International Inc. disclaims any and all liability arising out of the application or use of any product including damages incidentally and consequentially occurred.
- Panjit International Inc. does not assume any and all implied warranties, including warranties
 of fitness for particular purpose, non-infringement and merchantability.
- Applications shown on the herein document are examples of standard use and operation.
 Customers are responsible in comprehending the suitable use in particular applications.
 Panjit International Inc. makes no representation or warranty that such applications will be suitable for the specified use without further testing or modification.
- The products shown herein are not designed and authorized for equipments requiring high level of reliability or relating to human life and for any applications concerning life-saving or life-sustaining, such as medical instruments, transportation equipment, aerospace machinery et cetera. Customers using or selling these products for use in such applications do so at their own risk and agree to fully indemnify Panjit International Inc. for any damages resulting from such improper use or sale.
- Since Panjit uses lot number as the tracking base, please provide the lot number for tracking when complaining.

August 11,2015-REV.06 PAGE . 6

APPROVE SHEET ISSUE DATE: 12/13/2018

-----Fax : 02-25215390 極象有限公司 Tel : 02-25651052